

FastPath: THE TRANSPORT/LOGISTICS ANALYTICAL TOOL FOR THE CENTRAL PYRENEES HIGH CAPACITY RAILWAY CORRIDOR

Julian Barona M – FastPath Team

Logística Specialist - Nathan Associates Inc / STC-Group

INTERNACIONAL SOBRE LA TRAVESÍA FERROVIARIA POR EL PIRINEO CENTRAL



Grandes Infraestructuras Europeas - Grandes Infrastructures Européennes - Large European Infraestructures

ZARAGOZA (España), 29/31 Octubre 2008 - SARAGOSE (Espagne), 29/31 Octobre 2008 - ZARAGOZA (Spain), 29/31 October 2008











Agenda

- 1. The Impact of Logistics Inefficiencies
- 2. Spain and France in the Global Context–WB Doing Business Analysis
- 3. What is the FastPath Approach?
- 4. How does *FastPath* Software Work?
- 5. FastPath in Other Regions
- 6. Working with Stakeholder Group and Contractor
- 7. Future of FastPath**
- 8. Conclusions





The Impact of Logistics Inefficiencie

1. The impact of Logistics Inefficiencies

Impact of shipping/transport costs on trade and GDP

- A 10 % increase in transport costs reduces trade volume by 20 % -(Limao and Venables 2000)
- Doubling shipping costs slows GDP growth by 0.5 % (Radelet and Sachs 1998)

Impact of improving port-logistics efficiency

- A substantial increase in trade can come from increasing logistics efficiency in three areas: port operations, customs and regulations/e-business – (Wilson, Mann, and Otsuki 2003)
- Port inefficiency, when mitigated, induces GDP growth by 0.47 percent – (Kent and Fox 2004)

Spain in the Global Context – Doing Business Report WB

2. Top 25 of the ease of doing business 2009



2. WB-Doing Business Report (DBR)

- Snapshot on the ease of doing business in 181 countries (annual evaluation based on country surveys)
- Evaluation in trade measures as well as others

• Overall Spain ranking in 2009:	49
----------------------------------	----

• Trading across border ranking:)2
----------------------------------	----

• Overall France Ranking 2009: 31

• Trading across border ranking: 22

Diapositiva 7

P4

Julian, it would be helpful if you could explain the low ranking. You should look at the details in the ranking -- like time for export, no. of documents, etc. Also, you didn't mention it before, but if you mention the time for export, then this can be related to Simeon Djankov's research indicating that each day of delay is the equivalent of adding 70 KM to the distance to the market. If Spain currently requires 30 days for exports, and the OECD standard is 10, then m,eeting the OECD standard means that Spain would move 1400 KM closer to its markets! Of course, you should cite this research in your earlier slide.

PAUK; 23/10/2008

2. Trading Across Borders (2009)

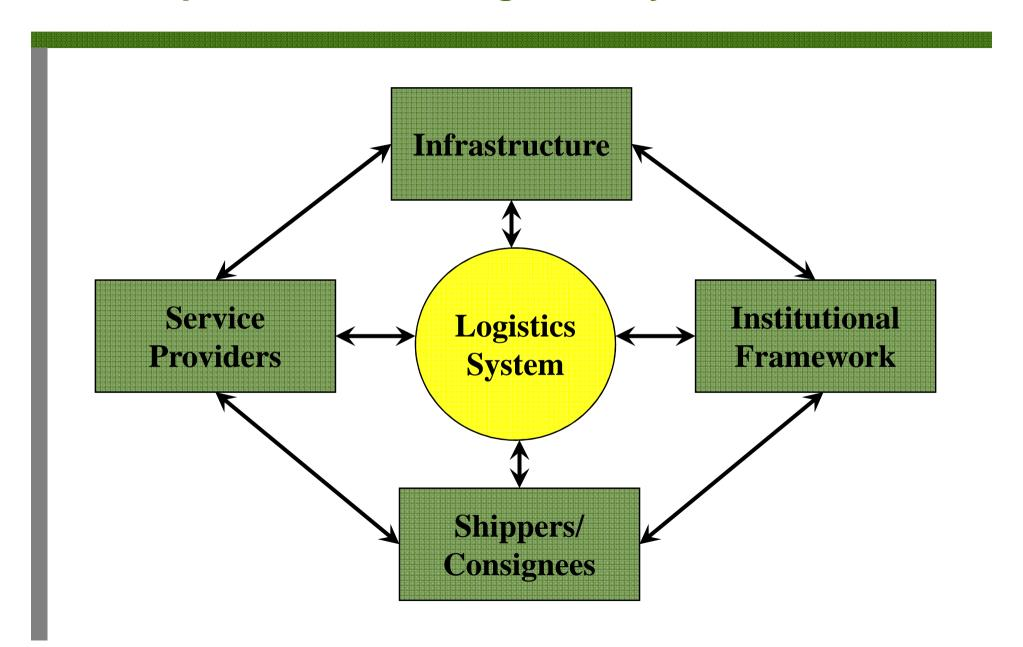
• Costs and procedures involved in importing and exporting a standardized shipment of goods

Indicator	Spain	Portugal	France	Gap - Spain	OECD	Gap - Spain
Documents for export (number)	6	6	2	- 200%	4.5	- 33%
Time for export (days)	9	16	9	+ 77%	10.7	- 16%
Cost to export (US\$ per container)	1,121	685	1,078	- 4% 64%	1,069	- 5%
Documents for import (number)	8	7	2	- 14% 300%	5.1	- 57%
Time for import (days)	10	16	11	+ 38% - +9%	11.4	+12%
Cost to import (US\$ per container)	1,121	999	1,248	- 12% -+ 10%	1,133	+1%

Source: Julian Barona

What is the FastPath Approach?

3. Components of the Logistics System



3. The FastPath Approach

It is a Decision-Support System

- It is both a process and a toolbox:
 - The process includes:
 - A transport/logistics audit methodology
 - Corridor and commodity specific analyses
 - Stakeholder interactions
 - The software application gives users:
 - A means of entering detailed corridor data,
 - A means of summarizing and analyzing transport/logistics chain data
 - A support tool for deciding priorities
- It will not <u>make</u> decisions for the user

3. The Audit Methodology (Checklists and Questionnaires)

- Focuses on two levels:
 - National or regional level
 - The shipper association and freight-forwarder level
- Is based on:
 - A set of checklist questionnaires for sector managers and policy-makers for:
 - Customs
 - Ports
 - Railways
 - Roads
 - Logistics Services Industry
 - A set of detailed survey questionnaires for shippers and freight forwarders

3. The Audit Methodology (Detailed Computerized Audit)

The FastPath Software

- Allows fast user inputs at different levels of knowledge
 - General subjective knowledge (overall performance) good, fair, poor, very poor
 - More detailed knowledge (specific costs and times)
 - Expert knowledge (with some simple models)
- Provides automatic comparison with international norms
- Creates summary of logistic chain performance (cost/price, time and reliability) with total logistics score
- Allows comparisons of existing and improved cases (with graphics)

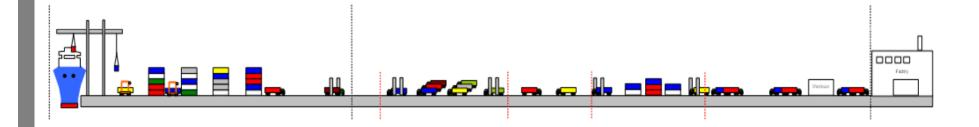


4. Computerized tool –Initial Screen



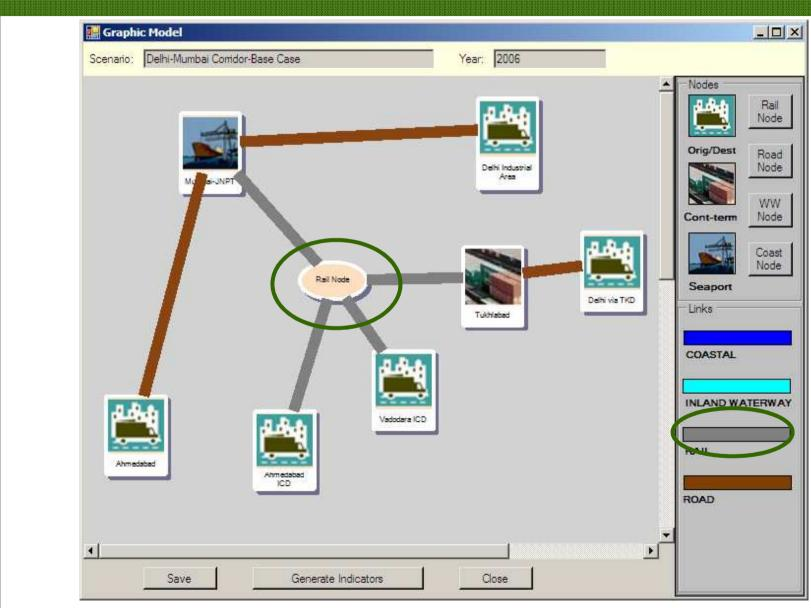
4. Transport/Logistics System

FastPath analyzes links and nodes in the system



Port/Terminal/Customs Hinterland Transport/Transfer Delivery or Shipment

4. Logistics Chain – Schematic Diagram Input Screen



4. Transport/Logistics System **Performance**

Performance for each link and node is measured in FastPath by:





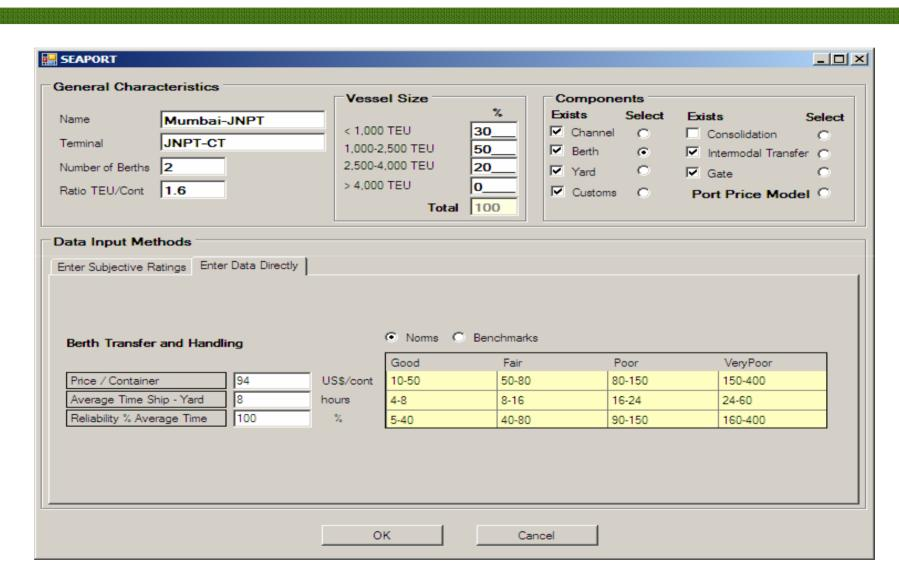


Cost Time Reliability

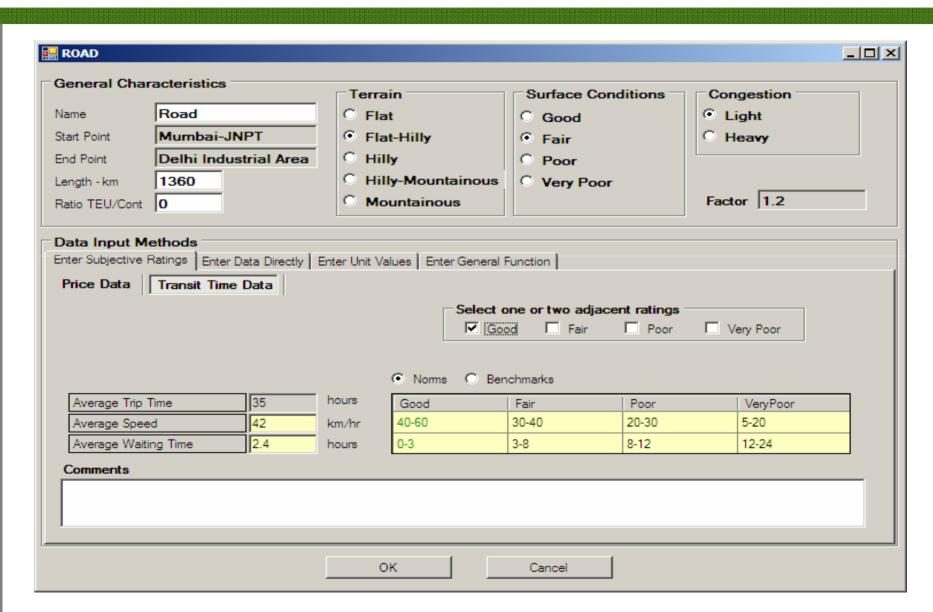


Logistics Score

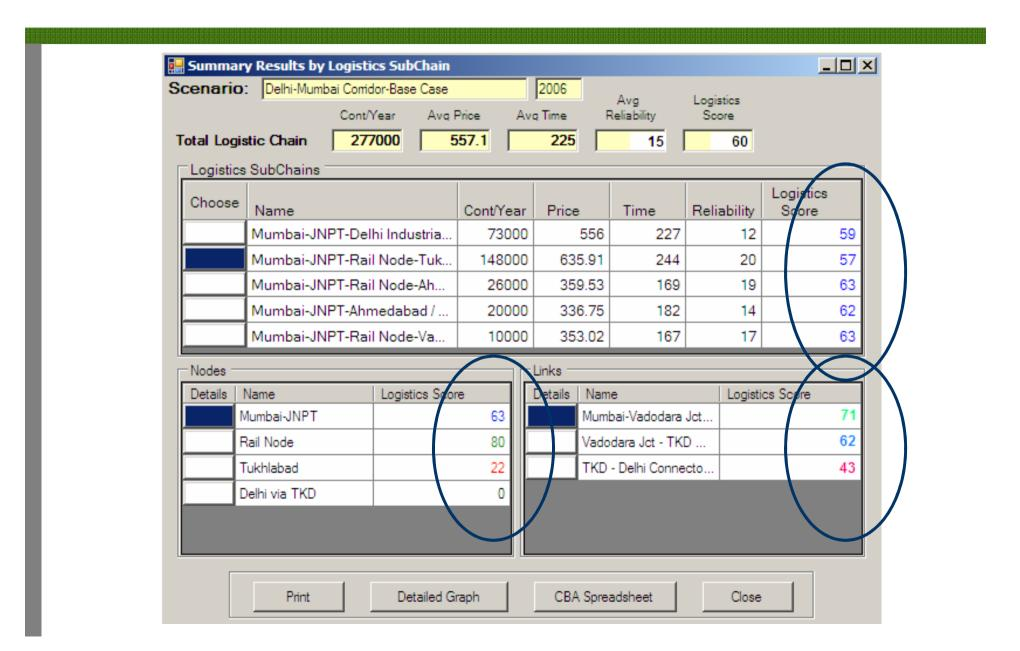
4. FastPath: Data Input Screens (detailed user)



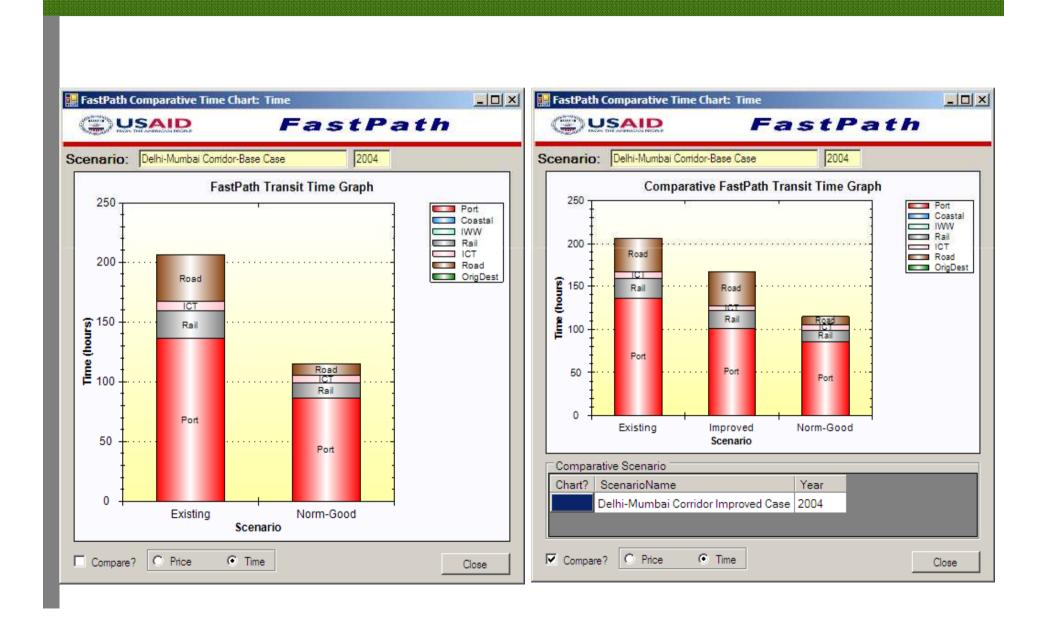
4. FastPath: Data Input Screens (general user)



4. FastPath's Results Summary



4. FastPath's Graphic Display of Results



4. Other FastPath Functions

The FastPath software calculates:

- A general Logistics Score for each component of the Transport/Logistics Chain
- Logistics scores for the railway system
- Costs and benefits and Net Present Value
- The Economic Importance of a Transport/logistics Chain

FastPath in Other Regions

5. FastPath in other regions

- India
- Bangladesh
- ASEAN Countries**
- Sri Lanka
- Mozambique
- South Africa



6. Stakeholders

Working with the Stakeholders, the FastPath team:

- Asks for information about logistics performance (price, time and reliability) in the corridor and data sources
- Consults with the stakeholders about the best sources for checklists and interviews
- Asks for comments on critical issues, accuracy of information
- Asks for information on initiatives for potential improvements
- Asks for comments on different reports
- Provides a tool for continuing corridor performance monitoring by stakeholders

6. Stakeholders and Contractor

What we leave with the stakeholder group

- A diagnostic report
- Suggested actions
- Continued interaction between stakeholders and the contractor to continue corridor performance monitoring

What we leave with the customer

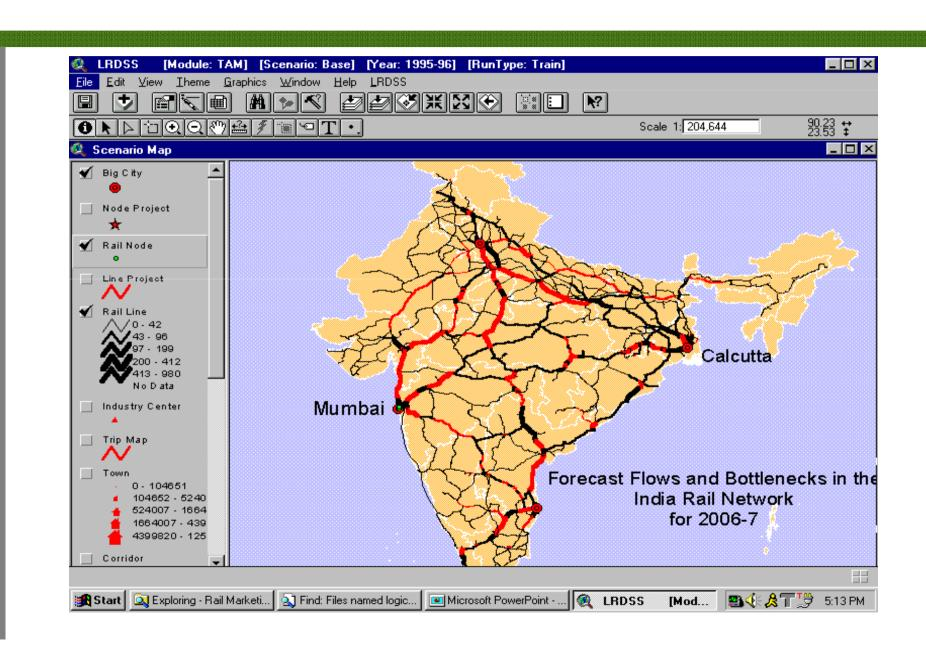
- FastPath model with data for the corridor(s)
- The diagnostic report with suggested actions
- Final report
- A method to prioritize areas for improvement credibly and transparently
- The support of Nathan Associates Inc. to improve logistics systems and benchmark with other regions

Future of FastPath

7. Future of FastPath

- In the future FastPath will be able to present performance results on a GIS map using color coding and red flags for performance issues (see example)
- Also work with the World Bank is leading to development of further detailed output tables for cross-border analysis

7. Example of GIS Map-Base Performance Reporting



Spain in the Global Context

- On the Doing Business Report Project Spain ranks 49/181 countries. Moderate position compare to other OECD countries and stakeholders of the project
- In trading across borders (Customs and Transport/Logistics) Spain ranks 52/181. Low position
- The gap between Spain and the OECD countries is significant in documentation for import and export and positive in time and cost for imports

FastPathTM

- FastPath can identify logistics areas that government and stakeholders can address to improve the Central Pyreness competitiveness.
- FastPath helps determine the priorities for where improvements should be made.
- FastPath provides the ability to benchmark performance to assess progress made from strategies that are implemented.
- FastPath help to reach consensus among stakeholders (Customs, Shippers, Consignees, Government, port, etc

- In the future FastPath will be even more effective in performance reporting
- •The Fundacion Transpirineica or the ministry could play an important role in monitoring performance of the railway high capacity corridor.